# Assessor's Guidance Notes – VOLUNTEERING

# Detach and hand this to your Assesssor at the START of your DofE activity.





- •
- •
- •
- •
- \_



or...


Assessor's Report Welcome Pack

# ASSESSOR'S REPORT VOLUNTEERING

Remove this card, f II in your details on the other side and hand it to your Assessor when you have completed the activity for the required period of time.

If your Assessor chooses to complete their report online, it will be sent to your DofE Leader to approve. If the Assessor completes this form, when they return it to you completed and signed, scan or photograph it and upload it to eDofE, marking it as an 'Assessor's Report'. When it has been approved you will see it appear in your View Evidence folder in eDofE. You can then submit this section for sign-of . You can also add your own comments in eDofE.

Thank you for assessing this participant in their volunteering activity for their DofE Award.








or...

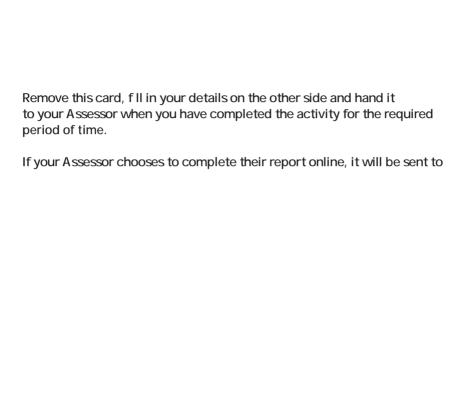
Assessor's Report Welcome Pack Remove this card, f II in your details on the other side and hand it to your Assessor when you have completed the activity for the required period of time.


If your Assessor chooses to complete their report online, it will be sent to your DofE Leader to approve. If the Assessor completes this form, when they return it to you completed and signed, scan or photograph it and upload it to eDofE, marking it as an 'Assessor's Report'. When it has been













or...

Assessor's Report Welcome Pack

_	 	





EXPEDITION	



### RESIDENTIAL

### For t ection of my

- •
- \_
- •

Remove this card, f II in your details on the other side and hand it to your Assessor when you have completed the activity for the required period of time.

If your Assessor chooses to complete their report online, it will be sent to your DofE Leader to approve. If the Assessor completes this form, when they return it to you completed and signed, scan or photograph it and upload it to eDofE, marking it as an 'Assessor's Report'. When it has been approved you will see it appear in your View Evidence folder in eDofE. You can then submit this section for sign-of . You can also add your own comments in eDofF.

Thank you for assessing this participant in their residential activity for their DofE Award.

-	
What you write will celebrate the of their DofE programme. Please i	talking about training, teamwork (if applicable) and achievements. achievement of the young person and form part of their permanent recor ote: the information you have provided in this report will be s part of its record of the participant's achievement. The DofE will not d parties.
_	

Fill in these de	this card and ta	on your ex

EXPEDITION

Notif cation no: